https://www.pobble365.com/

This site has a new picture every day and various different writing activities to have a go at.

https://www.talk4writing.com/home-school-units/

This website has lots of writing booklets with a range of interesting activities to complete. There is a lot of structure and prompts in the booklets and they have engaging topics. You would be able to do the Year 4, 5 and 6 booklets.

https://radioblogging.net/

Writing

Activities

This is a live daily radio broadcast that teaches literacy. It's interactive so that children can write whilst listening to the show. Each day there are spelling, grammar and vocabulary games, followed by creative writing and the opportunity to respond to a guest author's reading. Each show features either a poet or author of the day.

https://www.bbc.co.uk/bitesize/tags/zhgppg8/year-5-and-p6-lessons

The BBC bitesize website has daily lessons for all different subjects. This is the link to the English lessons. There is a lot of helpful information to read through, then videos and different activities to try. You could start doing the daily lessons, or look back over some of the previous lessons and choose one you find interesting.

Planning Checklist

Year 5 teachers say:

- Have you made a tree map plan?
- Do you have a topic/theme for each branch?
- Have you included key words or phrases?
- Do you have enough information?
- Will you be able to expand upon your ideas?
- Do you feel confident to write from this plan?

If you think you have information in your plan to expand your ideas and confidently complete your writing, then get started! If you don't, then try gather some more ideas and information, do some more research, or even take a short break, and then add to your plan again.

Writing Checklist

- Follow your tree map plan
- Expand upon the ideas in your plan and include more detail
- Clearly structure your writing with paragraphs
- Accurately use capital letters for the start of sentence and proper nouns (names and places)
- Accurately use full stops to show the end of a sentence
- Try to include commas to clarify your ideas
- Use the punctuation pyramid
- Try to use a range of vocabulary from the spelling pages

Editing Checklist

Year 5 teachers say:

Read your writing aloud to yourself - does it make sense?


• Ask an adult to read your work to you so you can hear what it sounds like. Are any words or punctuation


missing? If so, add them in.

- Look back over your tree map plan did you include everything?
- Can you add any more detail in particular places?
- Can you add in additional vocabulary to develop your ideas?
- Can you change any vocabulary to make your writing more interesting?
- Use the spelling mats to check over your core spellings.
- Check for accurate use of capital letters, full stops and commas.
- Are you missing any other punctuation like question marks, exclamation marks and speech marks?
- Can you include any more punctuation to improve your writing even further, for example, using brackets or dashes to show parenthesis (which is extra information).


Once you have completed the editing process, you could <u>publish</u> your writing. You could write or type your final version, adding colour and drawings and focussing on your handwriting.

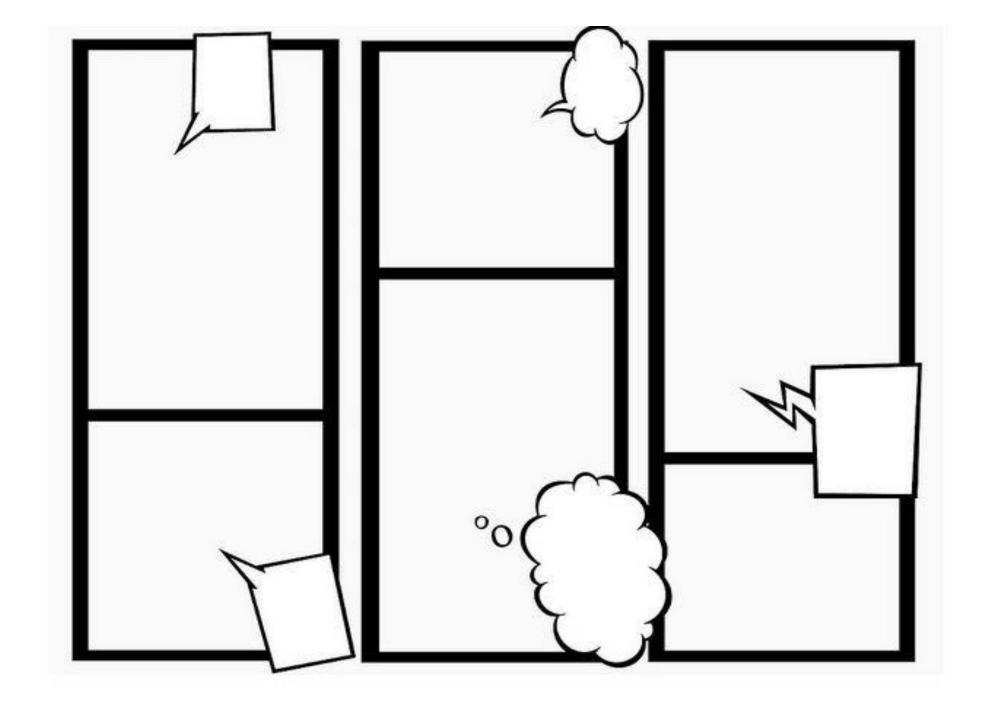
Comic Strip Plan





- This will be useful for some writing tasks, but not all of them. It is great for planning a story.
- We have used comic strips and drawings a lot in class this year so you should feel confident to do this.
- Draw a comic strip or some images related to your writing task.
- Talk through the drawings with someone at home so you become confident in what is happening and what you will be writing about.
- Use your drawings and comic strip plan to create your tree map.
- You can find lots of blank comic strip templates online or draw your own.






Tree Map



- Use a tree map to help you plan your writing.
- Each branch of the tree map is for a different paragraph.
- Try to give each paragraph a topic.
- Remember to use single key words in the planning.

Punctuation Pyramid



Year 5 teachers say:

- Try to include a range of punctuation in each piece of writing you do.
- Once you have completed your writing, read back over it and try to edit to make it even better.

Key Questions:

- Is your punctuation accurate?
- Can you add in any more punctuation?

Core Spellings

the	come	go	mind	clothes	past	sugar
α	some	so	floor	cold	father	could
do	one	by	because	gold	class	would
to	once	my	kind	hold	water	sure
today	ask	here	behind	told	again	eye
of	friend	there	whole	every	grass	should
said	school	where	any	great	pass	who
says	put	love	child	break	plant	Mr
your	are	push	wild	steak	path	Mrs
they	were	pull	most	busy	bath	parents
be	was	full	both	people	hour	Christmas
he	is	house	children	pretty	move	everybody
me	his	our	climb	beautiful	prove	even
she	has	door	only	after	half	
we	I	poor	old	fast	money	
no	you	find	many	last	improve	

- These words should all be spelt correctly in your writing.
- Once you have finished your writing, use this spelling mat to check these core words.

Year 3 and 4 Statutory Spellings

accident	caught	eighth	heard	minute	possible	strange
accidentally	centre	enough	heart	natural	potatoes	strength
actual	century	exercise	height	naughty	pressure	suppose
actually	certain	experience	history	notice	probably	surprise
address	circle	experiment	imagine	occasion	promise	therefore
answer	complete	extreme	increase	occasionally	purpose	though
appear	consider	famous	important	often	quarter	although
arrive	continue	favourite	interest	opposite	question	thought
believe	decide	February	island	ordinary	recent	through
bicycle	describe	forward	knowledge	particular	regular	various
breath	different	forwards	learn	peculiar	reign	weight
breathe	difficult	fruit	length	perhaps	remember	woman
build	disappear	grammar	library	popular	sentence	women
busy	early	group	material	position	separate	
business	earth	guard	medicine	possess	special	
calendar	eight	guide	mention	possession	straight	

- Try to include words from this spelling mat in your writing.
- You should be trying to spell words from this list correctly in your writing.
- Once you have planned your writing, you could look through this spelling list and choose 5 -10 words that would be appropriate to include.
- When you are editing your writing, use this spelling list to check your work.

Year 5 and 6 Statutory Spellings

accommodate	category	determined	forty	marvellous	programme	soldier
accompany	cemetery	develop	frequently	mischievous	pronunciation	stomach
according	committee	dictionary	government	muscle	queue	sufficient
achieve	communicate	disastrous	guarantee	necessary	recognise	suggest
aggressive	community	embarrass	harass	neighbour	recommend	symbol
amateur	competition	environment	hindrance	nuisance	relevant	system
ancient	conscience	equipment	identity	occupy	restaurant	temperature
apparent	conscious	equipped	immediate	occur	rhyme	thorough
appreciate	controversy	especially	immediately	opportunity	rhythm	twelfth
attached	convenience	exaggerate	individual	parliament	sacrifice	variety
available	correspond	excellent	interfere	persuade	secretary	vegetable
average	criticise	existence	interrupt	physical	shoulder	vehicle
awkward	curiosity	explanation	language	prejudice	signature	yacht
bargain	definite	familiar	leisure	privilege	sincere	
bruise	desperate	foreign	lightning	profession	sincerely	

- Try to include words from this spelling mat in your writing.
- Once you have planned your writing, you could look through this spelling list and choose 3 -5 words that would be appropriate to include.
- When you are editing your writing, see if you can improve some of your vocabulary by using some of the words from this list.