'oe' Spelling Activity

1. Trace over 'oe'.

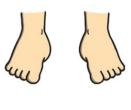
<u>oe oe oe oe oe oe</u> <u>oe</u>


2. Just add 'oe'.

Can you write the 'oe' words under the pictures?










Challenge – can you think of a word using 'oe' and draw your own picture in the box above?

Be careful not to use a split digraph 'o-e' sound or 'oa'- get a grown up to help if you are stuck! Think of one of your own but if you need help here is a clue! (Clue: vegetables used to make chips)

Now try o-e! These words sound the same but use the split digraph o-e to make the word.

1. Just add 'o-e' in the correct place to the words below.



Now,

choose three of the words, draw a picture and write a sentence to say what they are.

1.			
----	--	--	--

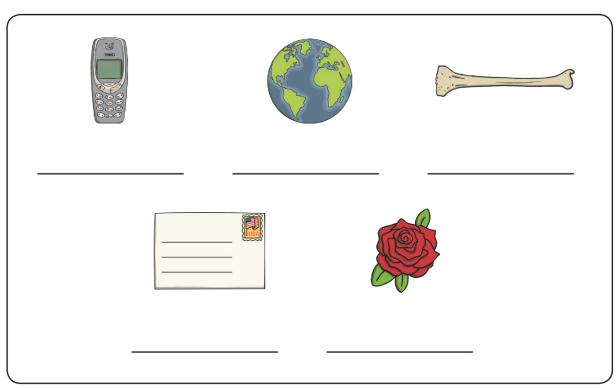
2.



3.



Look at the pictures and write the o-e in the words below.





Year 1 Phonics Activity 3. LO: To understand how to use 'o-e' to spell words correctly.

Can you write the missing words below the picture?

Next can you write a sentence for each 'o-e' word on the lines below?

CHALLENGE – can you write a sentence containing more than one of the 'o-e' words, maybe two or three in one sentence? Good luck! Finally- colour in the pictures!

