

Briar Road, Shepperton Middlesex, TW17 0JB Tel: 01932 563035

Fax: 01932 566830

Email: info.saxon@lumenlearningtrust.co.uk Website: www.lumenlearningtrust.co.uk

Headteachers: Mrs. B. Davis M.A. & Miss N. Morris BA (Hons)

Executive Principal: Mrs. M.E. McCarthy M.A., Ed.M

<u>Year 6</u> Week 1 (week beginning 1st June)

Please find below details of your child's learning from home tasks for this week. Some of these have been created in conjunction with local secondary schools.

	Learning Focus	Links to useful websites, resources and videos to support with the learning focus	Tasks to complete		
Spelling	L.O. We are learning to spell words that are commonly confused.	How to memorise tricky spellings https://www.bbc.co.uk/bitesize/topics/zbmv2sg/articles/zjxqf4j	Read Write Inc - Complete the spelling tasks below.		
		Tips and tricks for spelling words correctly https://www.bbc.co.uk/bitesize/topics/zvgg4qt/articles/zxskpbk	Make a list of the words that you find tricky. Can you think of different ways to remember them?		
English	L.O. We are learning to structure our ideas within and across paragraphs.	Play Sentence Doctor: http://www.sentenceplay.co.uk/Se ntenceDoctor.html Watch the report: https://www.bbc.co.uk/newsround/52653333	Write a newspaper article to share your understanding of what it will be like to return to school. What are the potential problems? What are the potential benefits? What are your thoughts?		
Maths	L.O. We are learning to calculate numbers in a sequence and understand their pattern.	What is a number sequence? https://www.bbc.co.uk/bitesize/guide https://www.bbc.co.uk/bitesize/guides/zdkwxnb/revision/1	Complete the Maths questions below. Create your own sequence of numbers and ask a family member to work out the pattern.		
Project linked to foundation subject(s)	L.O. We are learning to identify the symbolism in images in of the Hindu Gods and Goddesses.	Explore the information on BBC Bitesize, including the pictures and quizzes to refresh your memory of Hinduism. https://www.bbc.co.uk/bitesize/topics/zh86n39/articles/zmpp92p	Look at the images below. Write as many questions as you can about each image. Can you think what each part of the image might mean? Are there any key symbols in each image? Why do you think these are important?		
Transition Activity	L.O. We are learning to how to prepare ourselves.		Complete the Smart Moves pages. You do not need to print these out - you may choose to make your own Smart Moves Journal for the activities we will be doing each		

















week and keep recording your transition learning in there. Otherwise, a simple pencil and
paper will do just fine. Keep your move to secondary
school in mind as you complete these activities.

Other useful websites, games, resources and videos:

Maths

- Problem solving games: https://www.topmarks.co.uk/maths-games/7-11-years/problem-solving
- Other links: Timestables Rockstars: https://play.ttrockstars.com/auth/school/student and Saxon Maths website: https://saxonmaths.weebly.com/

English

- Top Marks Sentence Game: http://flash.topmarks.co.uk/4047
- Sentence support: https://www.bbc.co.uk/teach/skillswise/sentence-structure/zjds7nb
- Other links: Spag.com: https://www.spag.com/ and Spelling: https://spellingframe.co.uk/

R.S.

- R.S. Quiz: https://www.educationquizzes.com/ks2/religious-education/
- Hinduism: https://kids.britannica.com/kids/article/Hinduism/353249

If you have any questions regarding your child's learning, please send an email to: learning.saxon@lumenlearningtrust.co.uk and either Miss Doherty or Mrs Hartshorn will look into your query and respond as soon as possible.

Common mistakes

S	ome w	ords are of	ten cor	nfused,	, particularl	y when the	y sound sin	nilar.
٧	whose	who's	its	it's	your	you're	theirs	there's
F	Remem	ber that an	aposti	rophe	can show th	nat some let	ters are mi	ssing.
w	rite the	full meanir	ng of th	ese wo	ords. The firs	st one has b	een done f	or you.
w	ho's	wh	o is	_ or _	who has			
it's	s			_ or _				
yo	ou're				-			
th	ere's	Approximation to the same of			or			
Co	mplete	e each sent	ence us	sing th	e correct w	ord from the	box above	e.
а	That'	s the man			dog sto	le my sandi	wich.	
						- 5		
b		nder						¥
b		nder				•	K	
	I wor	nder		kno	ocking at	ne		
	I wor the d	nder loor.		kno	ocking at			
	I wor the d I'll co really	nder loor. ome outside y snowing.	• if	kno	ocking at			
c	I wor the d I'll co really This	nder loor. ome outside y snowing. ball has lo	e if	kno	ocking at	t by mistak		
c	I wor the d I'll co really This I thir	nder loor. ome outside g snowing. ball has loo nk I've open	ifst	kno	bounce.		e.	
c	I wor the d I'll co really This I thir	nder loor. ome outside g snowing. ball has loo k I've oper you sure th	st	kno	bouncepresenfeeling	t by mistak	e.	
c d e f	I wor the d I'll co really This I thir Are y	nder loor. ome outside g snowing. ball has loo k I've oper you sure th	st ned nat it hung	ry, bu	bouncepresenfeeling t unfortund	t by mistak	e.	

Homophones and other words that are often confused

Take turns to read the information.

Some words are near-homophones: advi**ce** ends in the s sound but advi**se** ends in the z sound. advi**ce** is a noun advi**se** is a verb

2 Take turns to say the words.

advice advise advised practice practise practised device devise devised licence license licensed

- 3 Complete the sentences using the correct **nouns** or **verbs** from the box above.
 - a I didn't know which book to read next so I asked my sister for

a She a ... me to try Goodnight Mister Tom.

She likes to a ____ me on the best books to read.

b In Science, we tried to d a gadget to generate power

using wind. The d_____looked hilarious but it worked.

c Our PE teacher is l to referee rugby matches.

He showed us the l with its official stamp.

d I have football p_____twice a week

with my team but I also p______ in the

garden every day with my sister. My coach used

to be a professional footballer so he

p_____every day.



Newspaper Template						
	, i					

N12 Number Patterns

Example

3, 5, 7, 9, 11, 13, 2, 2, 2

- a) Describe the number pattern. It goes up in 2s
- b) What are the next three terms? 15, 17, 19
- 1) For each number pattern:
 - a) Describe the pattern
 - b) Work out what the next three terms are
 - (i) 2, 4, 6, 8, 10, 12, ?, ?, ?
 - (ii) 1, 4, 7, 10, 13, 16, ?, ?, ?
 - (iii) 5, 12, 19, 26, 33, 40, ?, ?, ?
 - (iv) -2, 3, 8, 13, 18, 23, ?, ?, ?
 - (v) 36, 33, 30, 27, 24, 21, ?, ?, ?
 - (vi) -12, -8, -4, 0, 4, 8, ?, ?, ?
 - (vii) 100, 91, 82, 73, 64, 55, ?, ?, ?
 - (viii) 7, 8.5, 10, 11.5, 13, 14.5, ?, ?, ?
- 2) For both of the following number patterns:
 - a) Describe the pattern
 - b) Work out what the next three terms are
 - (i) 1, 4, 9, 16, 25, 36, ?, ?, ?
 - (ii) 1, 3, 6, 10, 15, 21, ?, ?, ?

N12 Number Patterns



- 1) Work out the next two terms for each of the following number patterns:
 - a) 3, 8, 15, 24, 35, ?, ?
 - b) 4, 14, 36, 76, 140, ?, ?
- Work out the next two terms for each of the following number patterns:
 - a) 1, 2, 4, 8, 16, 32, ?, ?
 - b) 2, 7, 22, 67, 202, ?, ?
- Work out the next two terms for each of the following number patterns:
 - a) 1, 1, 2, 3, 5, 8, 13, 21, ?, ?
 - b) 1, 2, 3, 6, 11, 20, 37, 68, ?, ?

- Work out the next two terms for each of the following:
 - a) O, T, T, F, F, S, S, ?, ?
 - b) J, F, M, A, M, J, J, ?, ?
 - Choose any number between 1 and 20. If your number is even, halve it and write down the answer.

If your number is odd, multiply it by three and add one. Write down the answer.

Look at your answer and follow the same rules:

If it is even you halve it and write down the answer.

If it is odd you multiply by three and add one and write down the answer.

Only stop when you get to one.

Try more starting numbers (of any size). Do they all go to one?


What about if you use 27 as the number to start with?

This number pattern begins with a 1. After that, every row can be worked out from the row above it. Can you work out the rule and find out what the question marks should be in the last row?

This is a very difficult question and not many succeed.

1211 111221 312211 13112221 1113213211 31131211131221 ?????????????????

R.S. Task

















How do you get to school?

Transport

What's great about your journey to school?

1.

2.

3.



Is there anything not so great about it?

1.

2.

3.



Who is involved in your journey to school? Who do you meet on the way to school?



When I go to secondary school, I will travel by



This is the same as now.



This is different to now.


(Put a ✓ in the circle next to which one is right.)



Travel worries

How can you make it better?





Can you mark on the timeline below when you usually go to sleep and when you usually wake up?

7pm

8pm

10 pm

12am

2am

4am

6am

8am



I usually go to bed at ____

I usually get ____ hours sleep

